NFTMS Report

Community Affairs
June 2012

Noise & Flight Track Monitoring Report

Contents

Contents	Page
Complaints Analysis June	1
Noise Events Type Analysis By Area June	2
Noise Events Analysis By Runway June	3
Noise Events Type Analysis By Runway June	4
Total Noise Events Type Analysis June	5
Noise Event Analysis By Month 2008 – 2012	6
Complainants Analysis By Month 2008 – 2012	7
Complaints Analysis 2012 Year To Date	8
Complaints Analysis 2012 Year To Date Table	9
Noise Events Type Analysis By Area 2012 Year To Date	10
Aircraft Reported Off Track V Aircraft Confirmed Off Track 2012 Year To Date	11
Aircraft On Track Statistics 2012 Year To Date	12
Noise Event Analysis By Runway 2012 Year To Date	13
Noise Events Type Analysis By Runway 2012 Year To Date	14
Total Noise Events Type Analysis 2012 Year To Date	15

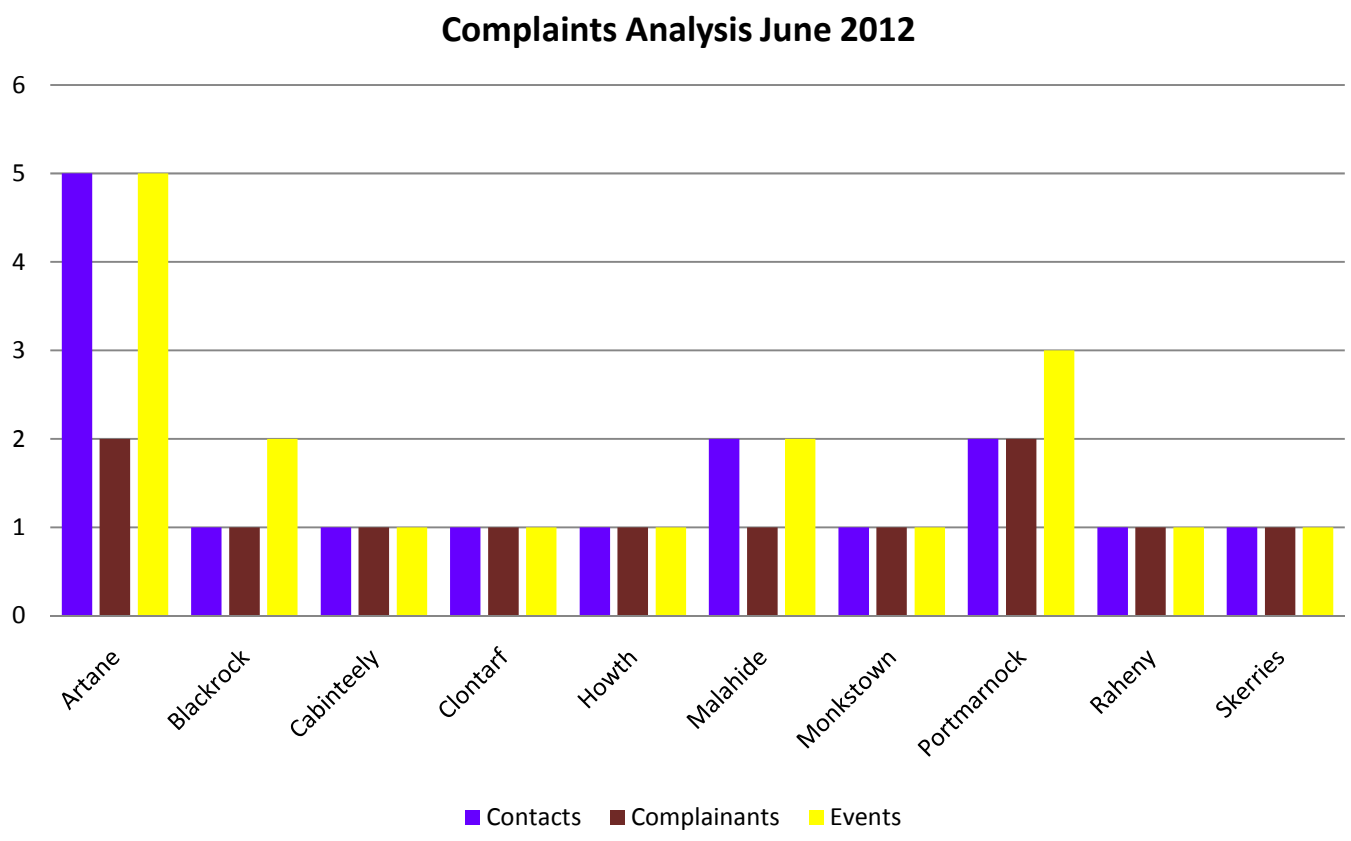

Area	Contacts	Complainants	Events
Artane	5	2	5
Blackrock	1	1	2
Cabinteely	1	1	1
Clontarf	1	1	1
Howth	1	1	1
Malahide	2	1	2
Monkstown	1	1	1
Portmarnock	2	2	3
Raheny	1	1	1
Skerries	1	1	1
Total	**16**	**12**	**18**

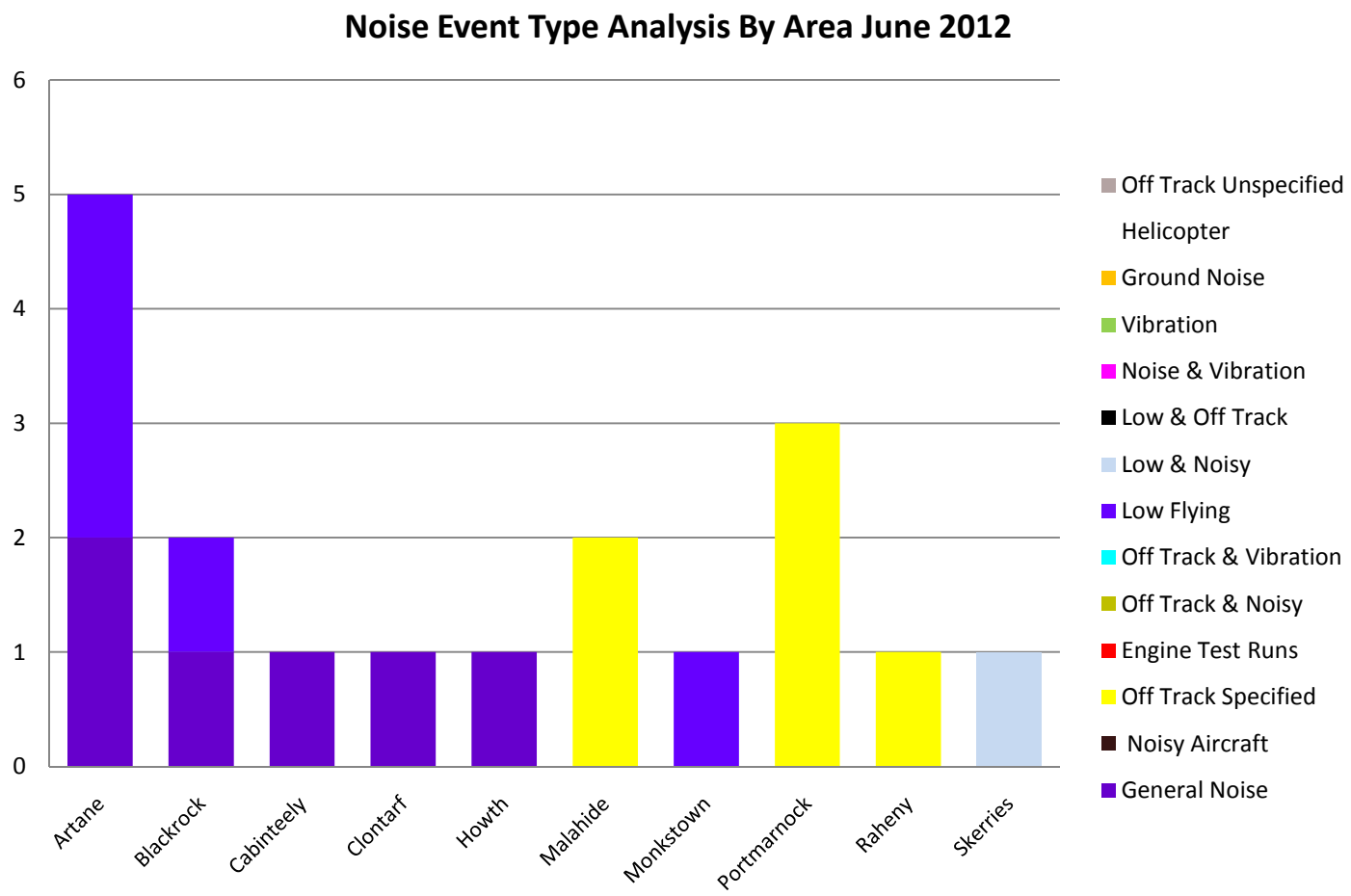
Noise Event Type Analysis By Area June 2012
6
5
4
3
2
1
0
Artane
Blackrock
Cabinteely
Clontarf
Howth
Malahide
Monkstown
Portmarnock
Raheny
Skerries
Off Track Unspecified
Helicopter
Ground Noise
Vibration
Noise & Vibration
Low & Off Track
Low & Noisy
Low Flying
Off Track & Vibration
Off Track & Noisy
Engine Test Runs
Off Track Specified
Noisy Aircraft
General Noise

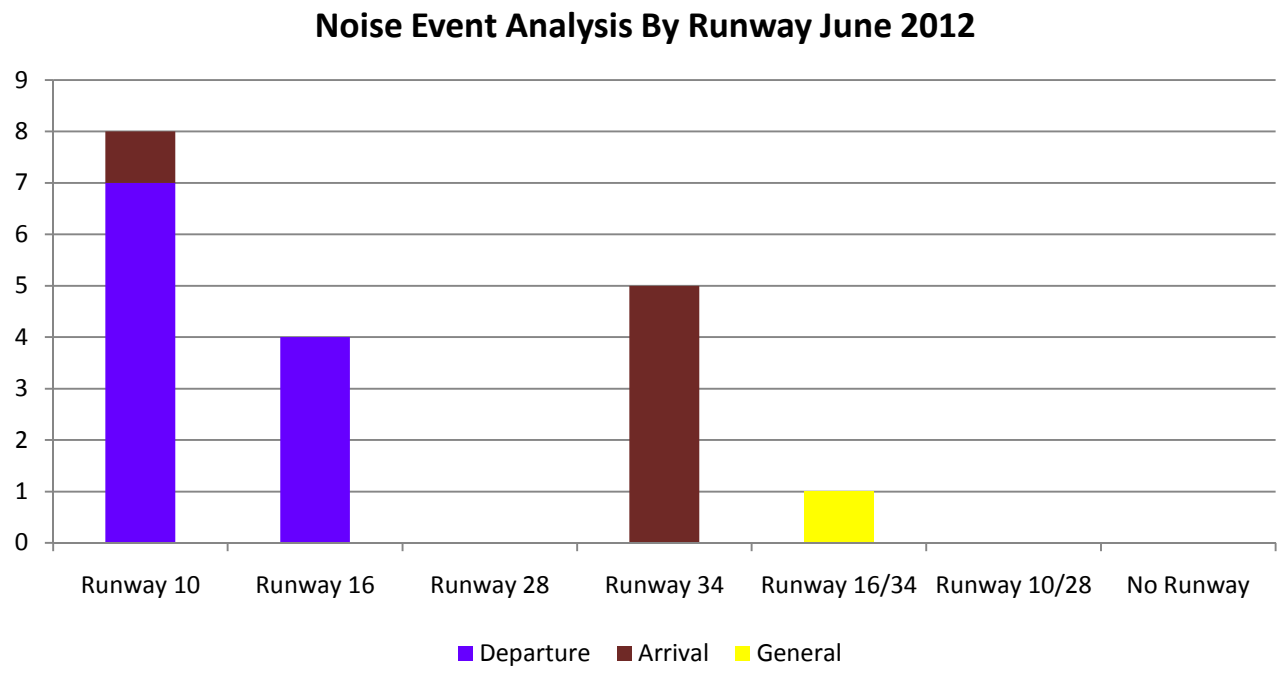

Runway	Runway 10	Runway 16	Runway 28	Runway 34	Runway 16/34	Runway 10/28	No Runway
Departure	7	4	0	0	0	0	0
Arrival	1	0	0	5	0	0	0
General	0	0	0	0	1	0	0
Total	8	4	0	5	1	0	0

Noise Event Type Analysis By Runway June 2012

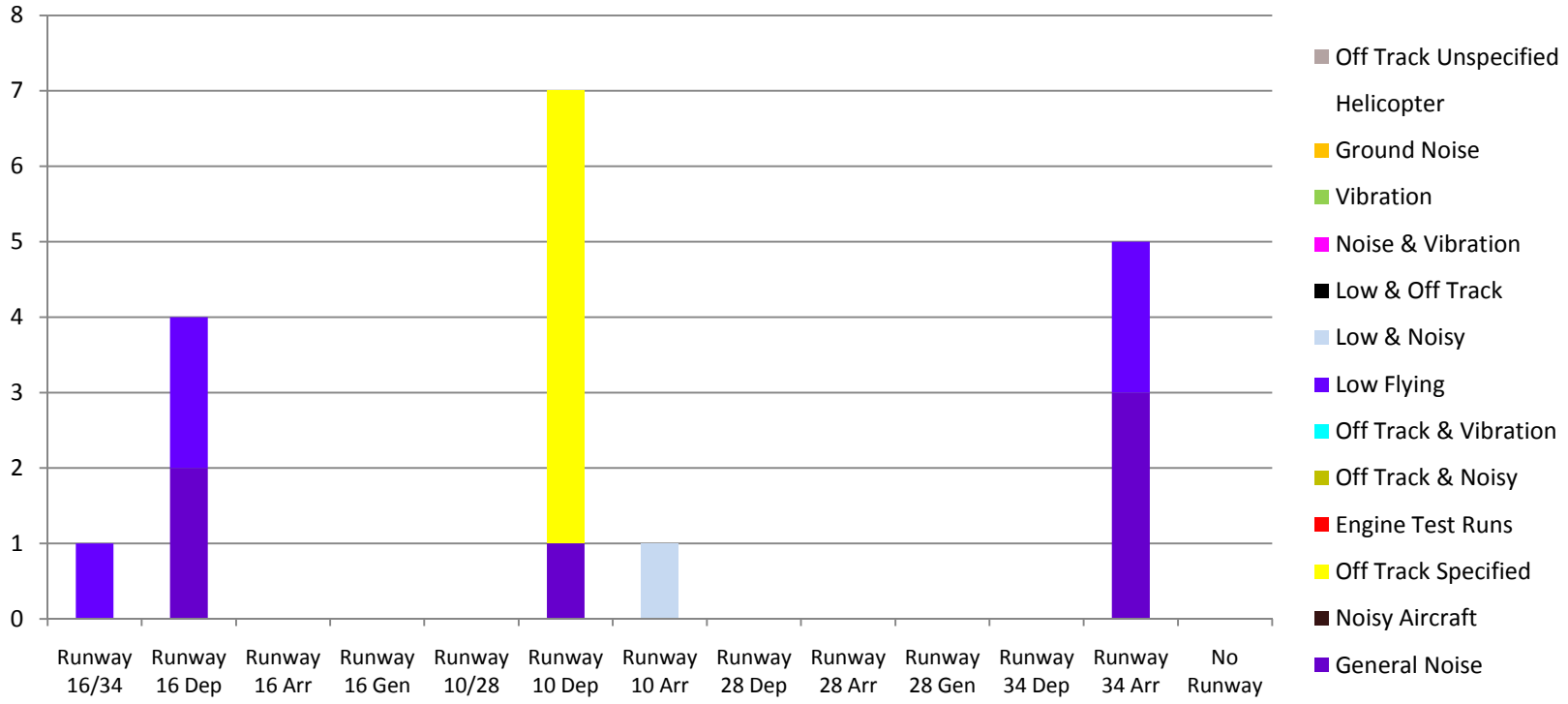

Total Noise Event Type Analysis June 2012

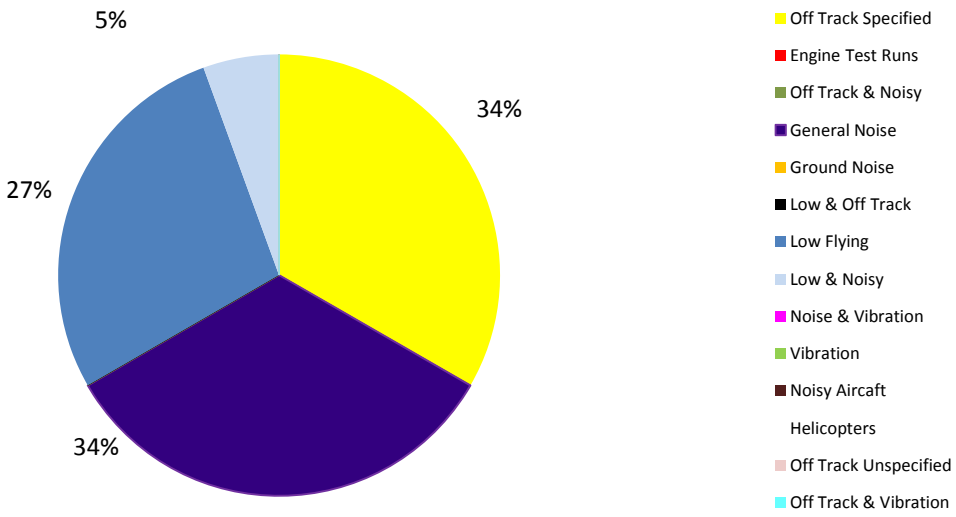

Off Track Specified	6
Engine Test Runs	0
Off Track & Noisy	0
General Noise	6
Ground Noise	0
Low & Off Track	0
Low Flying	5
Low & Noisy	1
Noise & Vibration	0
Vibration	0
Noisy Aircaft	0
Helicopters	0
Off Track Unspecified	0
Off Track & Vibration	0
Total	18

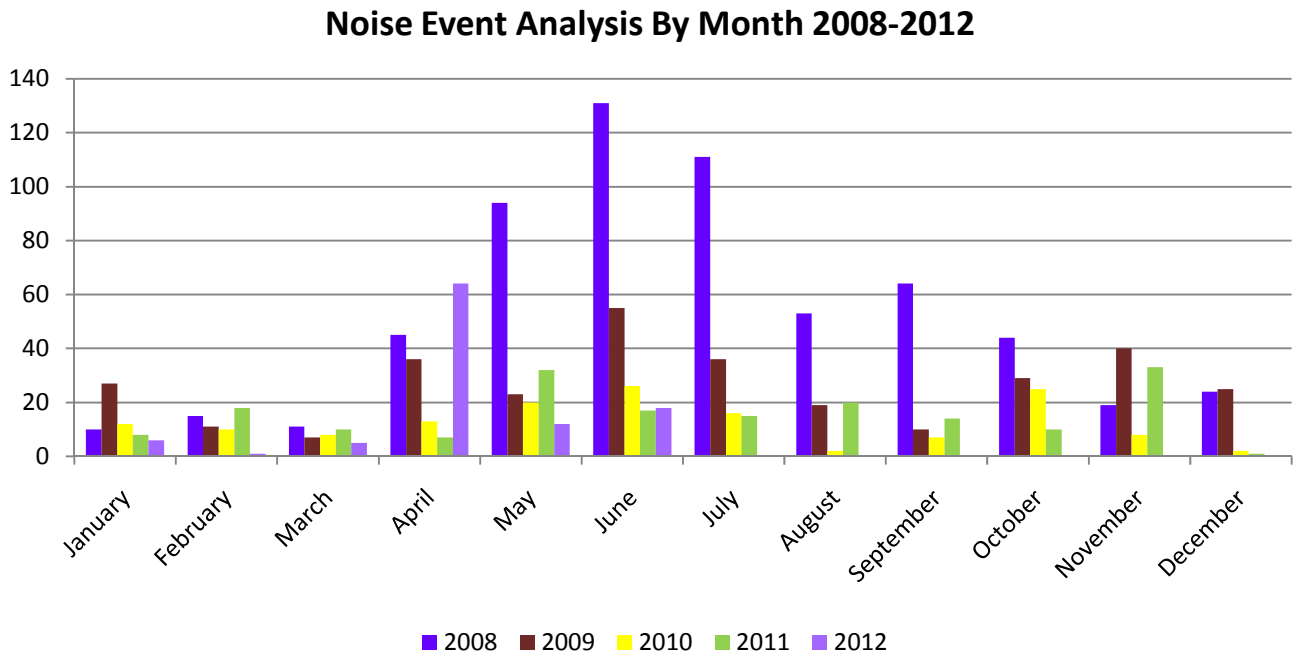
Noise Event Analysis By Month 2008-2012
140
120
100
80
60
40
20
0
January
February
March
April
May
June
July
August
September
October
November
December
2008
2009
2010
2011
2012

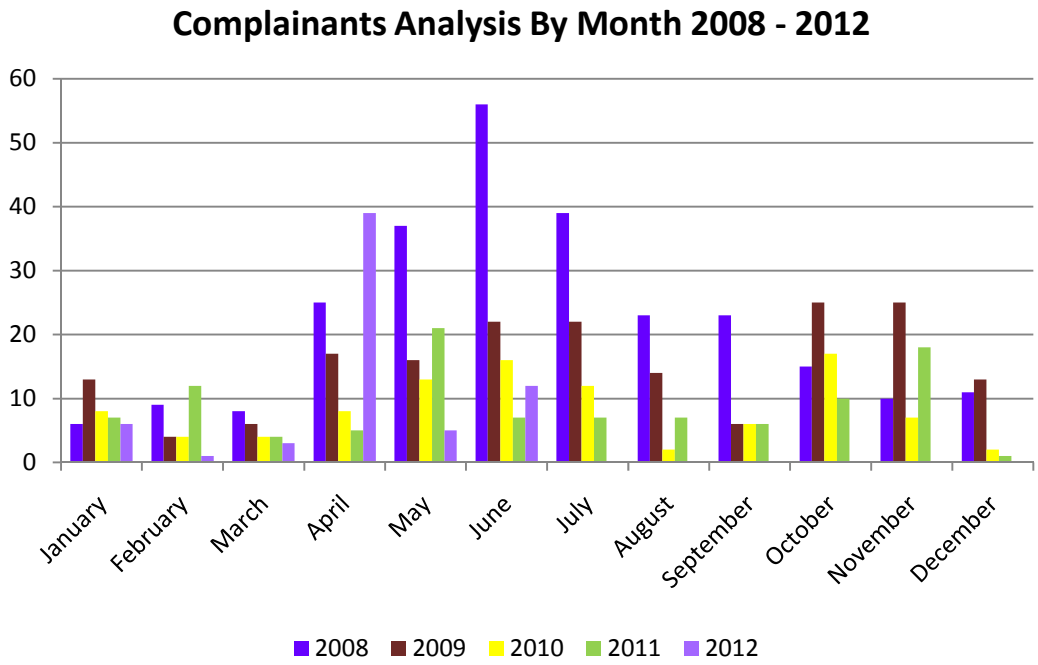
Complainants Analysis By Month 2008 - 2012
60
50
40
30
20
10
0
January
February
March
April
May
June
July
August
September
October
November
December
2008
2009
2010
2011
2012

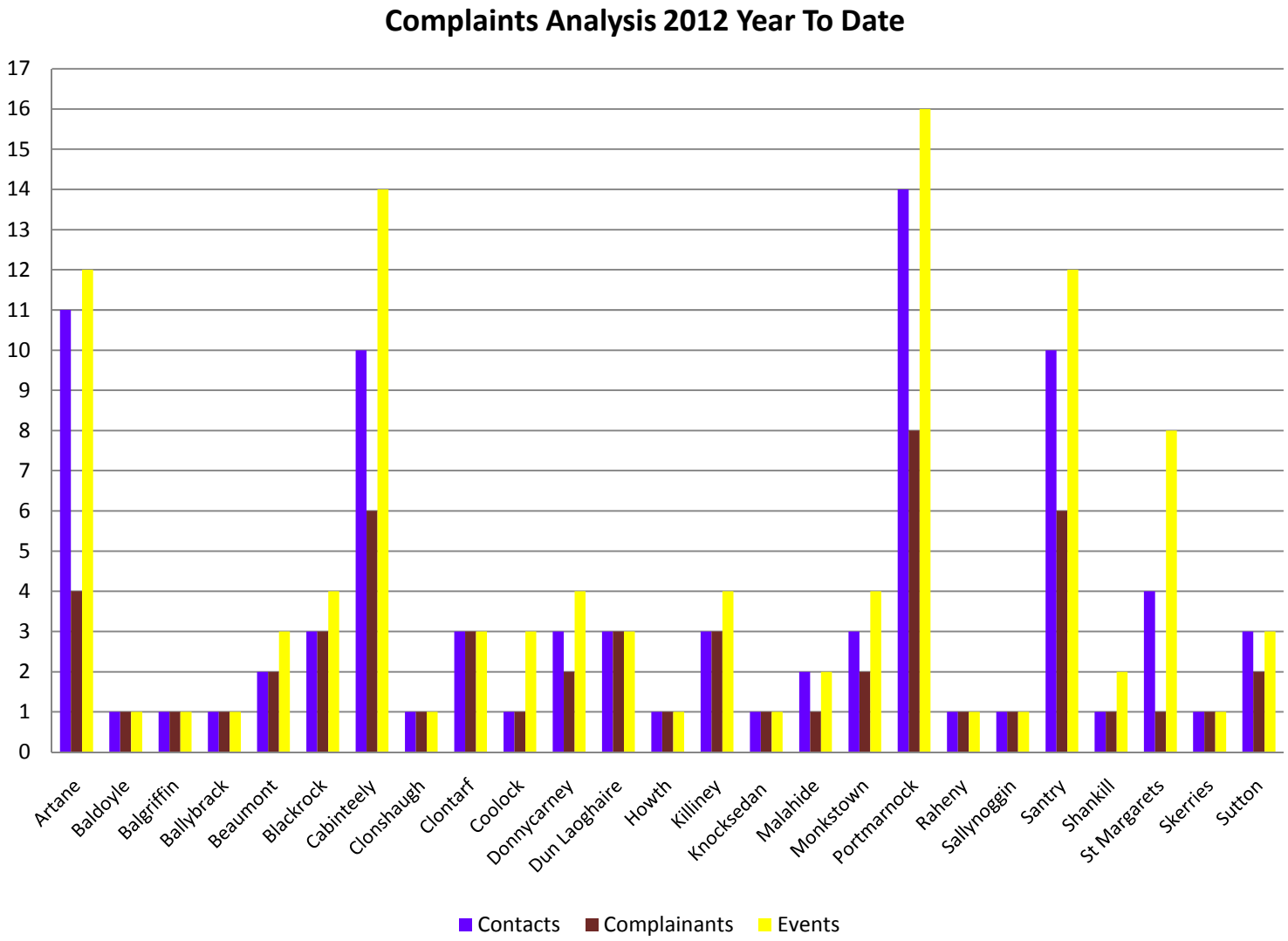
Complaints Analysis 2012 Year To Date
17
16
15
14
13
12
11
10
9
8
7
6
5
4
3
2
1
0
Artane
Baldoyle
Balgriffin
Ballybrack
Beaumont
Blackrock
Cabinteely
Clonshaugh
Clontarf
Coolock
Donnycarney
Dun Laoghaire
Howth
Killiney
Knocksedan
Malahide
Monkstown
Portmarnock
Raheny
Sallynoggin
Santry
Shankill
St Margarets
Skerries
Sutton
Contacts
Complainants
Events

Complaints Analysis Tables 2012 Year to Date

Area	Contacts	Complainants	Events
Artane	11	4	12
Baldoyle	1	1	1
Balgriffin	1	1	1
Ballybrack	1	1	1
Beaumont	2	2	3
Blackrock	3	3	4
Cabinteely	10	6	14
Clonshaugh	1	1	1
Clontarf	3	3	3
Coolock	1	1	3
Donnycarney	3	2	4
Dun Laoghaire	3	3	3
Howth	1	1	1
Killiney	3	3	4
Knocksedan	1	1	1
Malahide	2	1	2
Monkstown	3	2	4
Portmarnock	14	8	16
Raheny	1	1	1
Sallynoggin	1	1	1
Santry	10	6	12
Shankill	1	1	2
St Margarets	4	1	8
Skerries	1	1	1
Sutton	3	2	3
Total	85	57	106

Noise Event Type Analysis By Area 2012 Year to Date

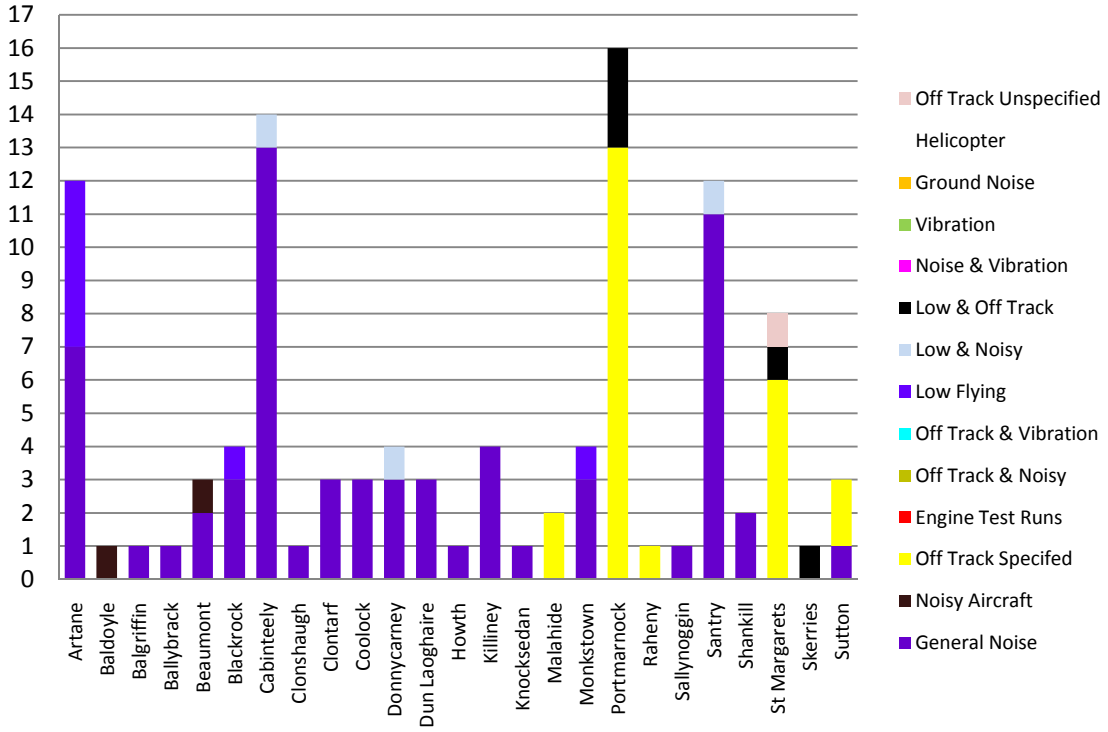

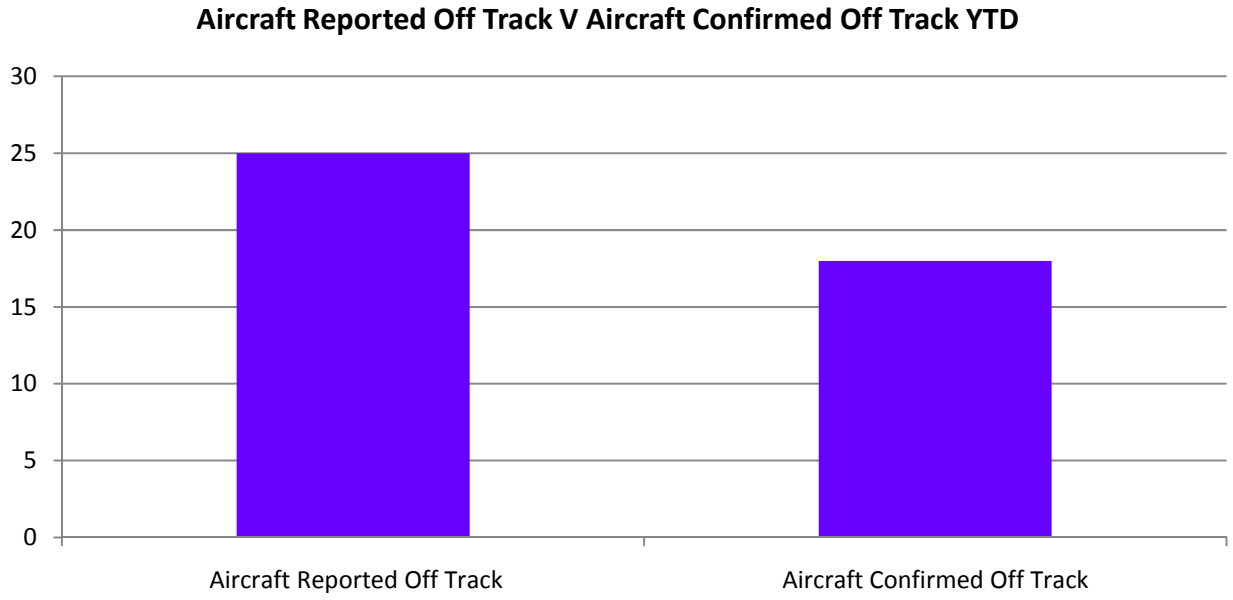
Aircraft Reported Off Track V Aircraft Confirmed Off Track YTD
30
25
20
15
10
5
0
Aircraft Reported Off Track
Aircraft Confirmed Off Track

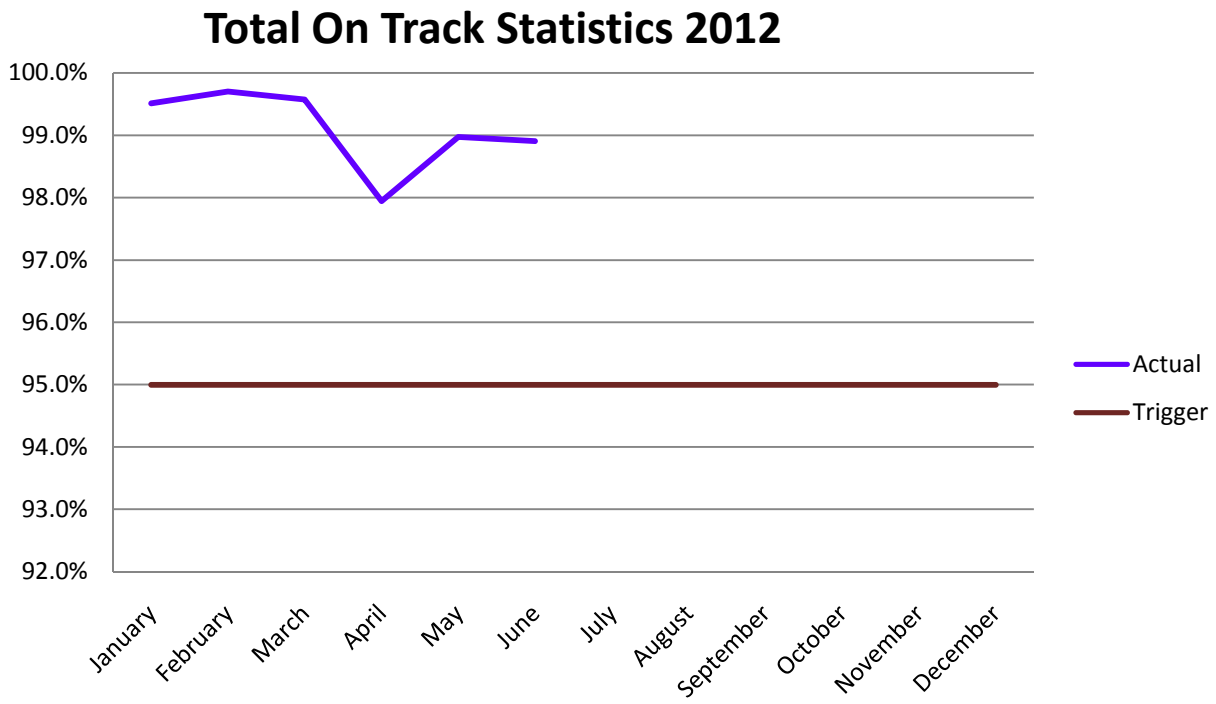
Total On Track Statistics 2012
100.0%
99.0%
98.0%
97.0%
96.0%
95.0%
94.0%
93.0%
92.0%
January
February
March
April
May
June
July
August
September
October
November
December
Actual
Trigger

Noise Event Analysis By Runway 2012 YTD

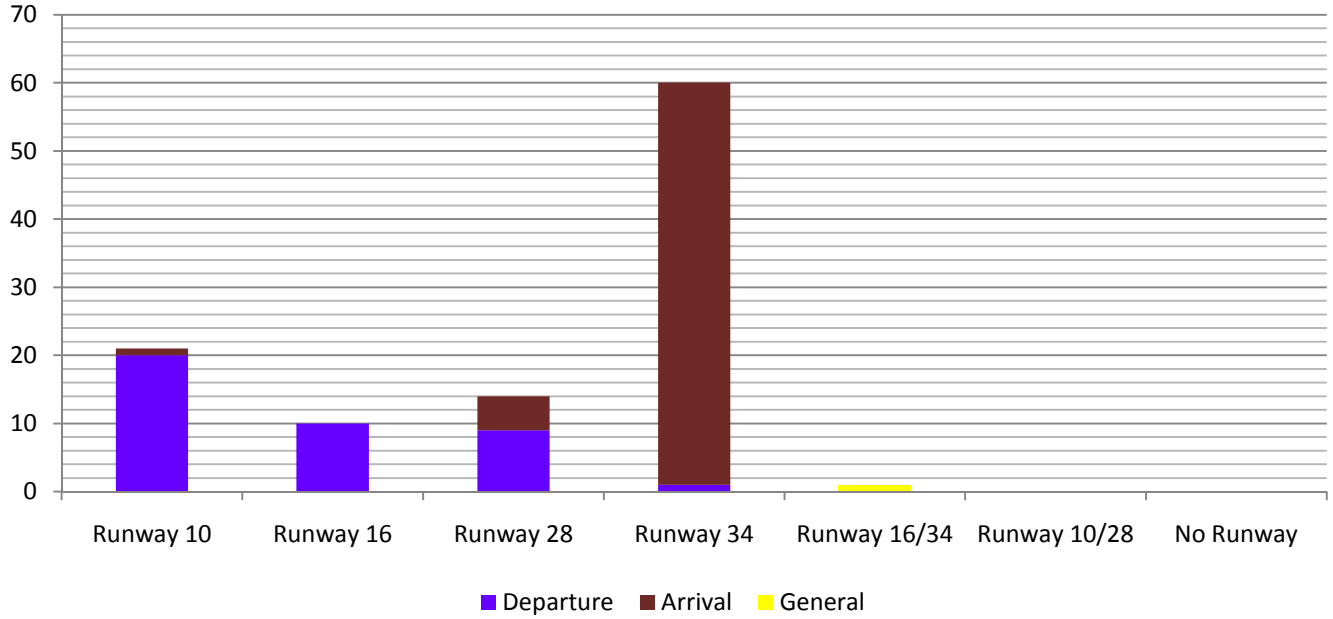

Runway	Runway 10	Runway 16	Runway 28	Runway 34	Runway 16/34	Runway 10/28	No Runway
Departure	20	10	9	1	0	0	0
Arrival	1	0	5	59	0	0	0
General	0	0	0	0	1	0	0
Total	21	10	14	60	1	0	0

Noise Event Type Analysis By Runway 2012 Year to Date

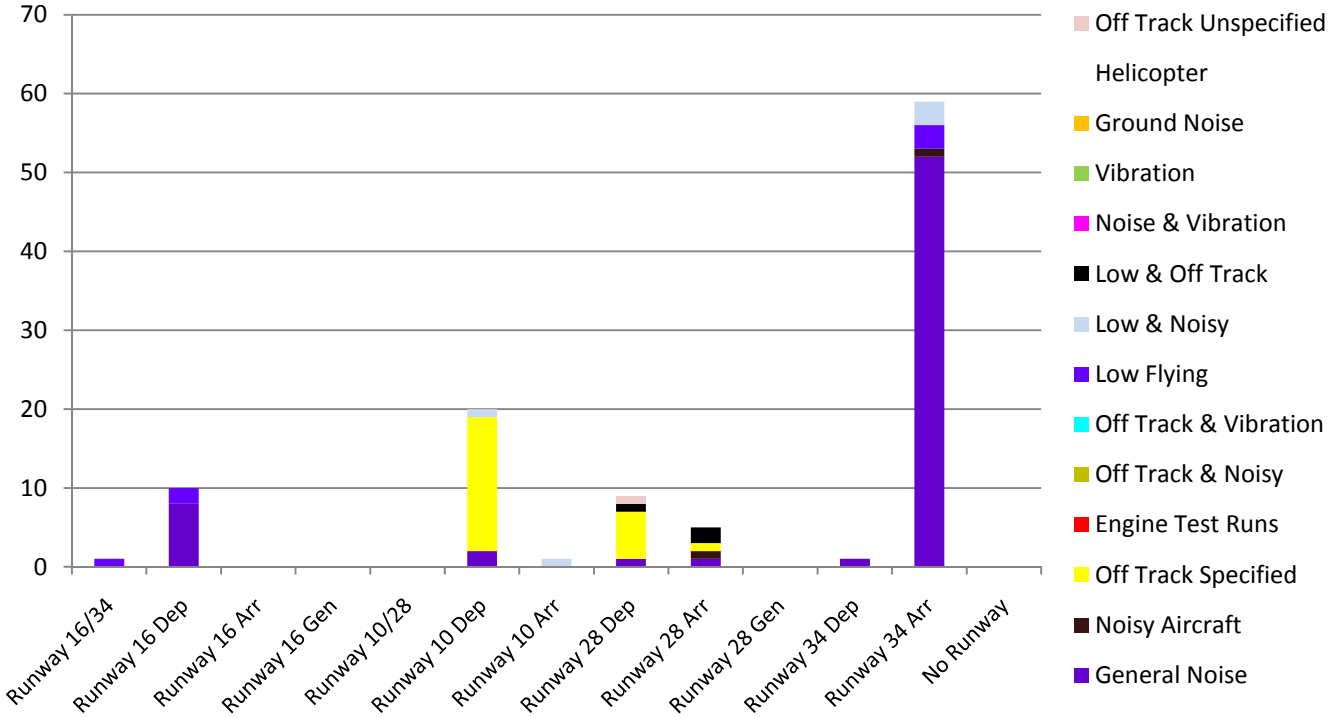

Total Noise Event Type Analysis 2012 Year To Date

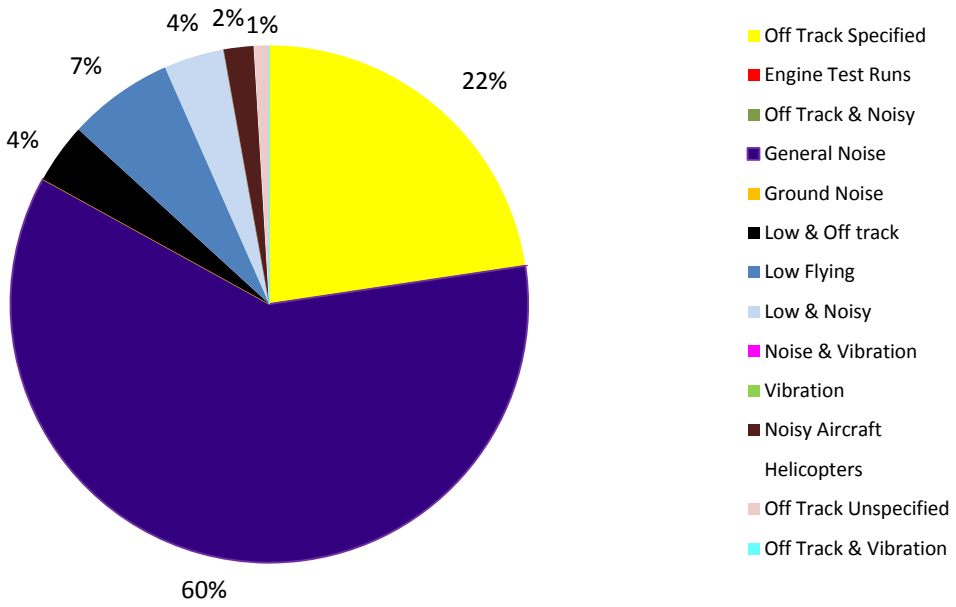

Off Track Specified	24
Engine Test Runs	0
Off Track & Noisy	0
General Noise	64
Ground Noise	0
Low & Off track	4
Low Flying	7
Low & Noisy	4
Noise & Vibration	0
Vibration	0
Noisy Aircraft	2
Helicopters	0
Off Track Unspecified	1
Off Track & Vibration	0
Total	106