

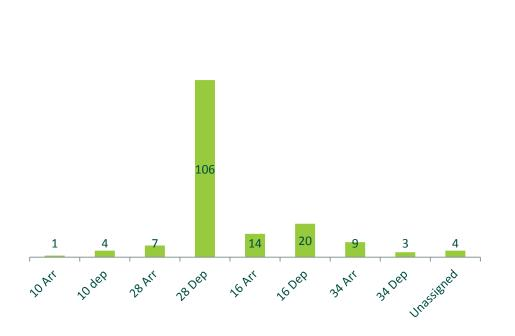
# **Noise & Flight Track Monitoring Report**

**Airside Operations** 

August 2018



## **Noise Complaint Analysis August 2018**



Noise Complaints
1
1
2
1
7
1
3
2
1
5
1
1
1
5
2
99
6
1
4
2
10
3
9
168



#### Noise Complaint by Area & Runway August 2018



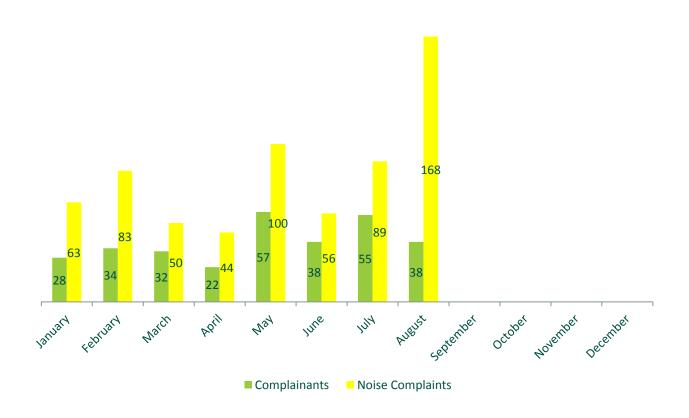


## **Noise Complaint Analysis by Runway Year to Date**

Month	10 Arr	10 Dep	28 Arr	28 Dep	16 Arr	16 Dep	34 Arr	34 Dep	Unassigned	YTD
January	1	3	5	15	7	7	12	4	9	63
February	0	6	3	15	11	14	20	3	11	83
March	4	6	2	7	8	6	7	4	6	50
April	5	15	6	8	2	5	0	0	3	44
May	4	11	19	6	9	2	38	2	9	100
June	3	7	5	7	7	2	11	0	14	56
July	6	6	11	24	4	3	16	2	17	89
August	1	4	7	106	14	20	9	3	4	168
YTD	24	58	58	188	62	59	113	18	73	653

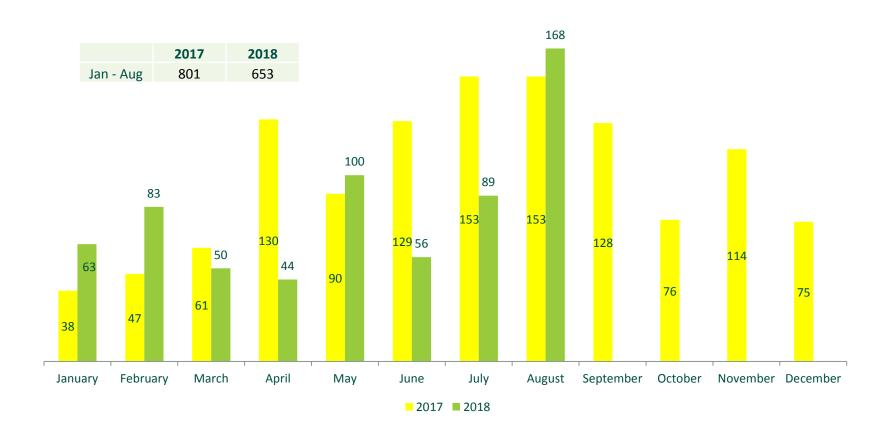


## **Noise Complaint Analysis Year to Date**



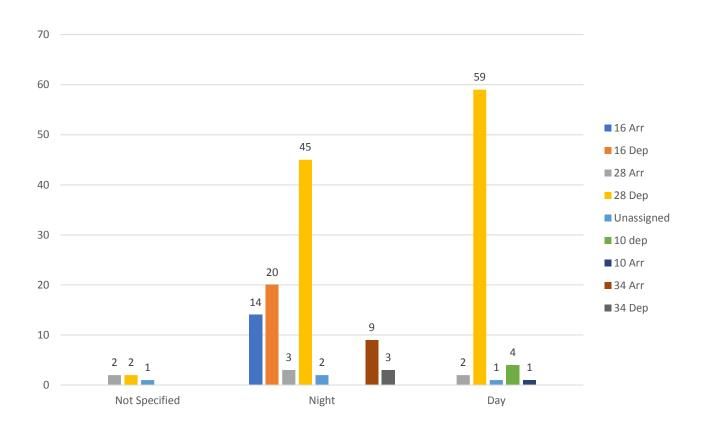


## **Noise Complaint Analysis 2017 v 2018**



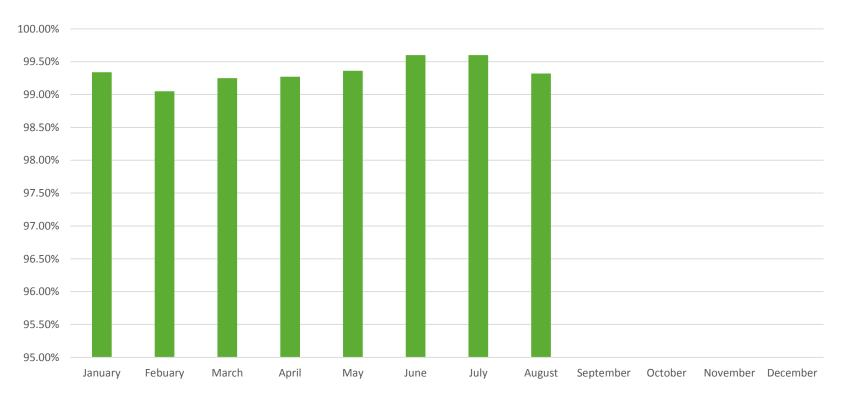


## Day / Night Noise Complaints By Runway August





## Category C/D Aircraft On Track Performance Year to Date



Category C/D Aircraft include all jet aircraft excluding BAE146 type aircraft.



#### **Summary**

- In August there were 168 noise complaints received from 38 individual complainants.
- The top areas for complainants for the month were Santry with 5 people complaining followed by Portmarnock with 4 people lodging complaints and Malahide with 3 people complaining.
- Runway 10/28, generated 119 complaints while Runway 16/34 generated 47. The majority of the 16/34 complaints were generated at night due to Runway 10/28 not being available due to essential maintenance being carried out. One person from Ongar lodged 98 complaints relating to Runway 10/28 operations. If these are subtracted, the total for Runway 10/28 is 21.

