

# **Noise & Flight Track Monitoring Report**

Energy, Environment & Utilities Department March 2022

# Executive Summary March 2022

### Number of movements in March recorded in the NFTMS\* system

- There were 15,336 movements in March associated with Dublin airport. Of those;
  - 7,662 were arriving aircraft
  - 7,670 were departing aircraft
  - 4 were Touch and Go (Training) flights

#### Aircraft Compliance with approved flight routings:

Just over 99% of Category C/D aircraft flew on track during the month.

#### **Noise Complaints:**

- In March, there were 1,983 noise complaints received from 45 individuals by Dublin Airport.
- One individual complainant lodged 1,883 complaints (95% of Dublin Airports total)



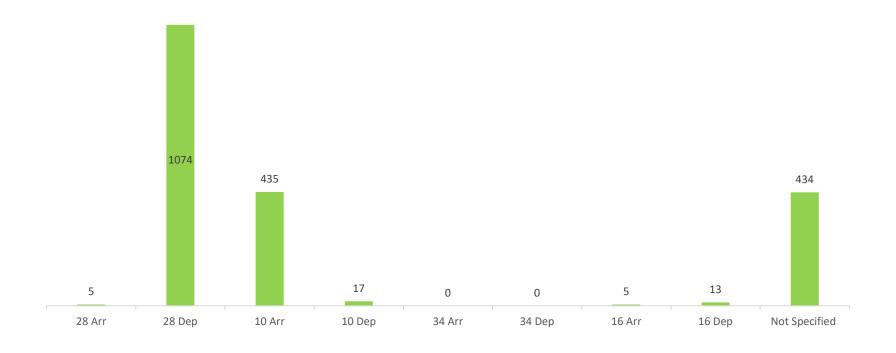
<sup>\*</sup> NFTMS is the Noise and Flight Track Monitoring system

# **Category C/D Aircraft On Track Performance (Rolling 12 Months)**



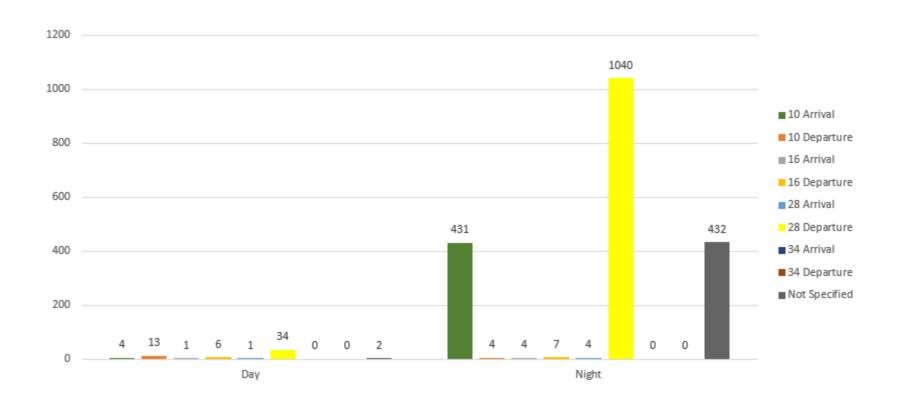


# Noise Complaint Analysis By Runway March 2022



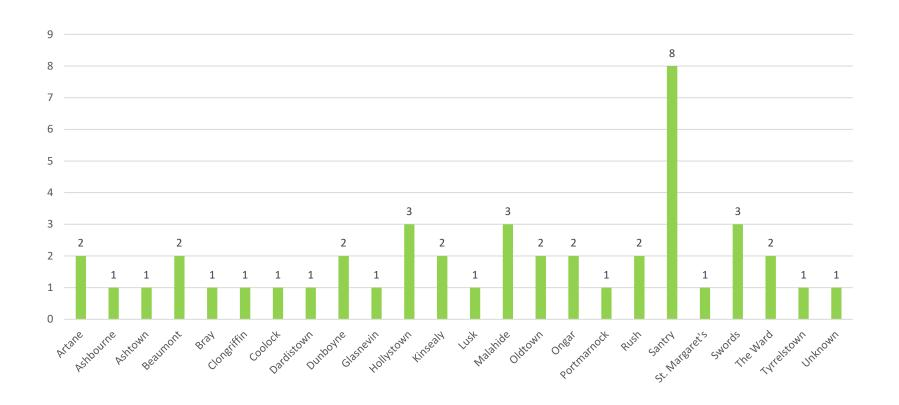


## Day / Night Noise Complaints By Runway March 2022





## **Complainant Analysis By Area March 2022**



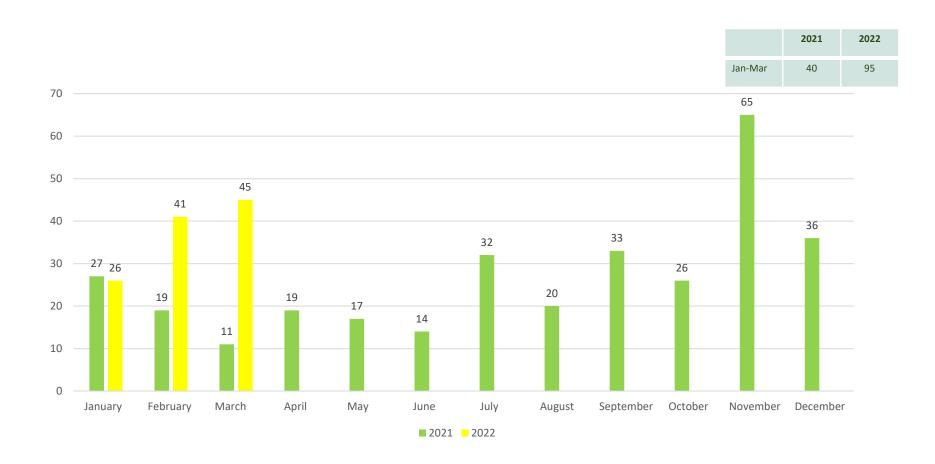


# **Noise Complaint Analysis Rolling 12 Months**





# Complainants Analysis 2021 V 2022





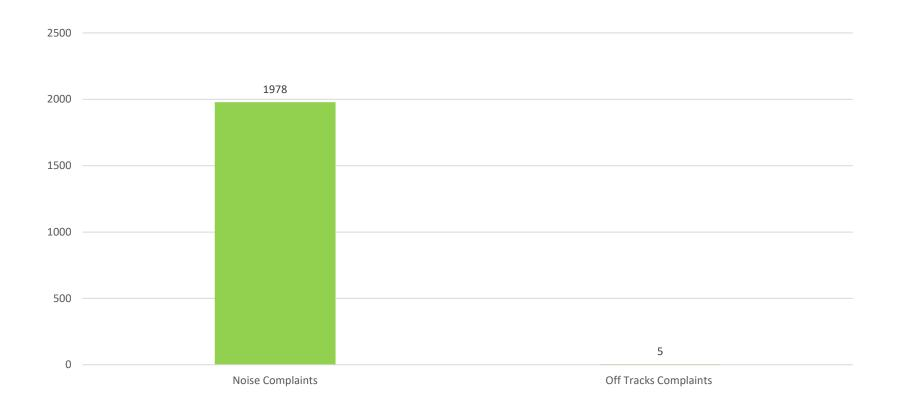
# Noise Complainants Analysis 2021 V 2022

	2021	2022
Jan-Mar	1,859	5,573





# **Noise Complaints Versus Off track Complaints March 2022**





# **Noise Event Type Analysis By Runway March 2022**

