

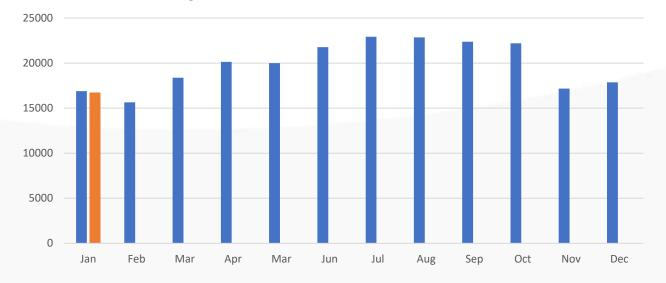
## **Operations – Movements and Runway Use**



#### Aircraft Movements (Cat ABCD) Jan 2024

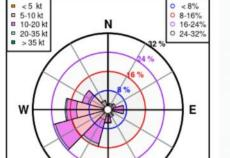
Zone		Arrivals		Departures		Total
Α	South	from West (RW10R)	316	to West (RW28L)	1213	1529
В	Runway	from East (RW28L)	7162	to East (RW10R)	1150	8312
С	North	from West (RW10L)	795	to West (RW28R)	6000	6795
D	Runway	from East (RW28R)	78	to East (RW10L)	3	81
E	Cross	from North (RW16)	0	to North (RW34)	3	3
F	Runway	from South (RW34)	0	to South (RW16)	0	0
			8351		8369	16720

#### **Monthly Aircraft Movements YTD + 2023**





Salage Park Public (\$100)



0% 8% 16% 24% 32%

Calm 0 % Tot Hours=744

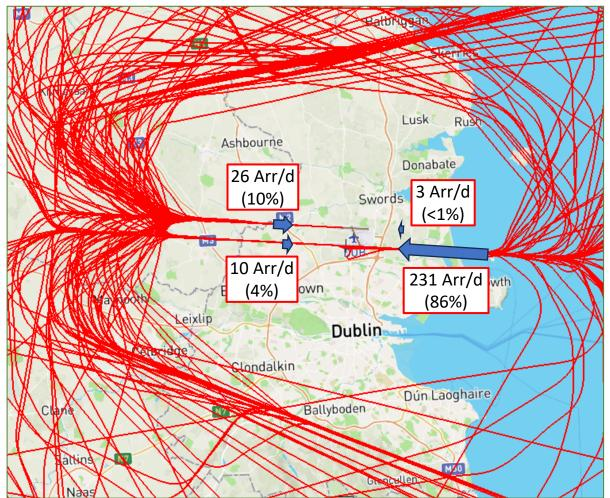
Windrose Dublin Apt January 2024

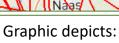
Jan 2024 Wind Rose: shows percentage of time in each wind direction

2023 2024

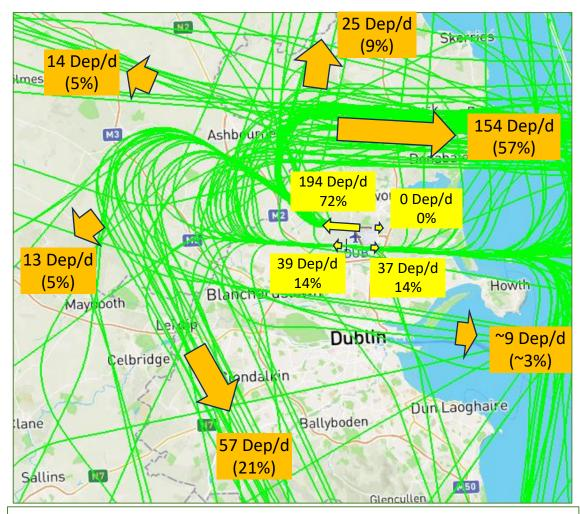
## **Operations – Runway and Track Use**







- % arrivals on each main runway January 2024
- Average arrival movements per day on each main runway
- Note: example flight track selection used

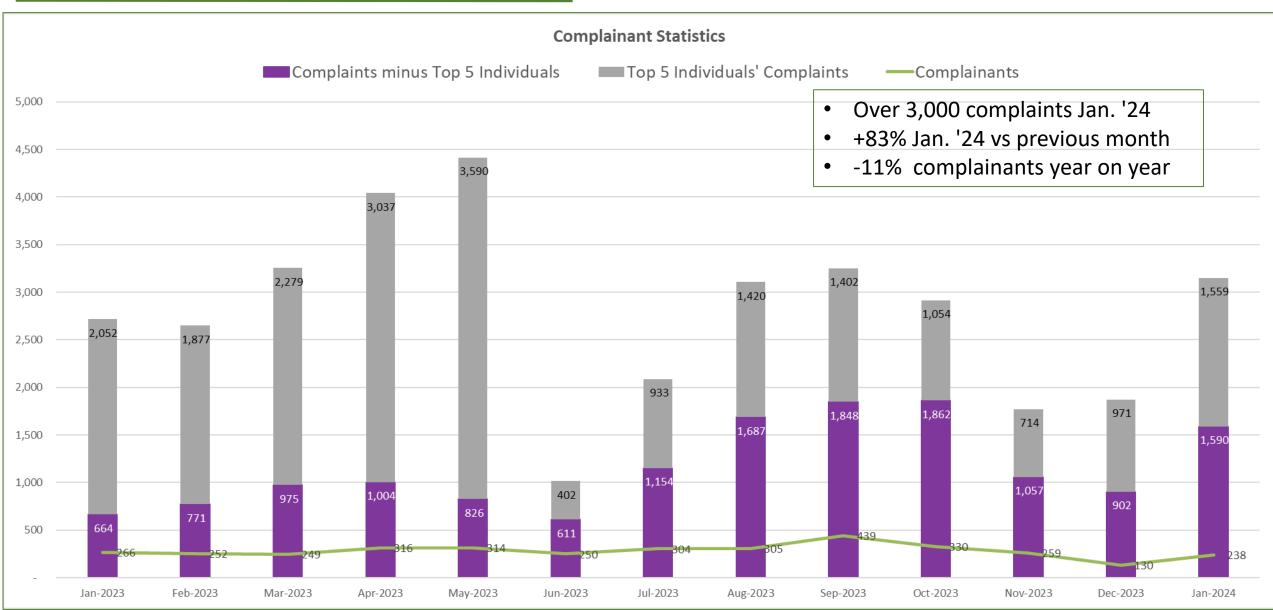


#### Graphic depicts:

- % departures on each main runway January 2024 (yellow box)
- Average departure movements per day on each main runway (yellow box)
- Average departures per day on each main track swathe (gold box)
- Note: example flight track selection used

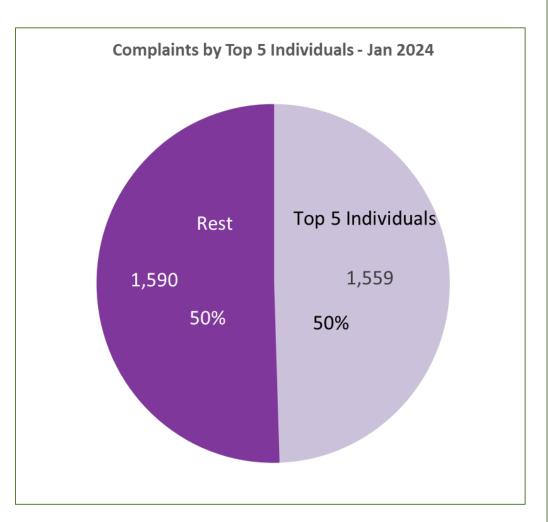
## **Noise Complaints - Complainant Statistics**

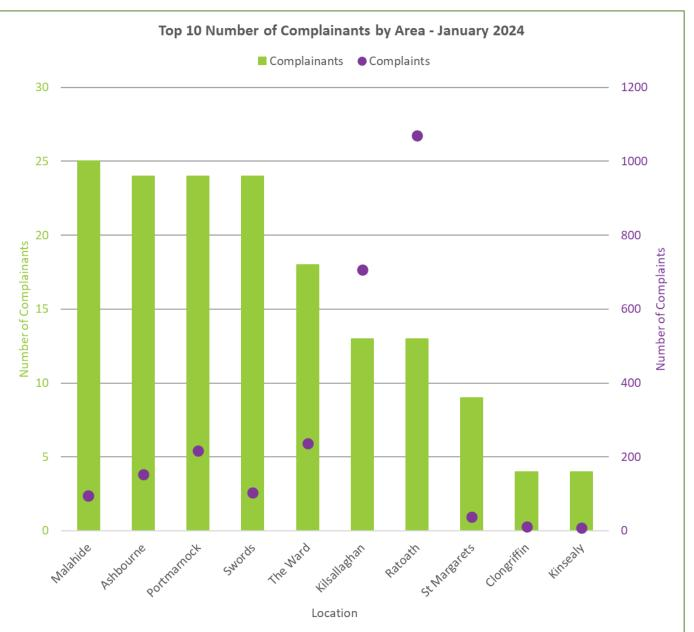




# **Noise Complaints - Complainant Statistics**



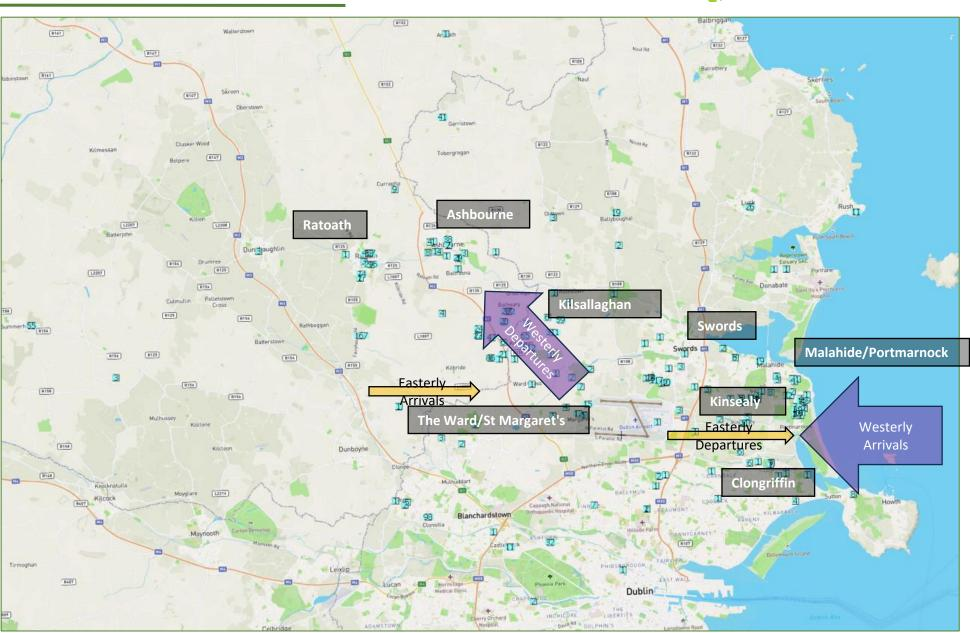




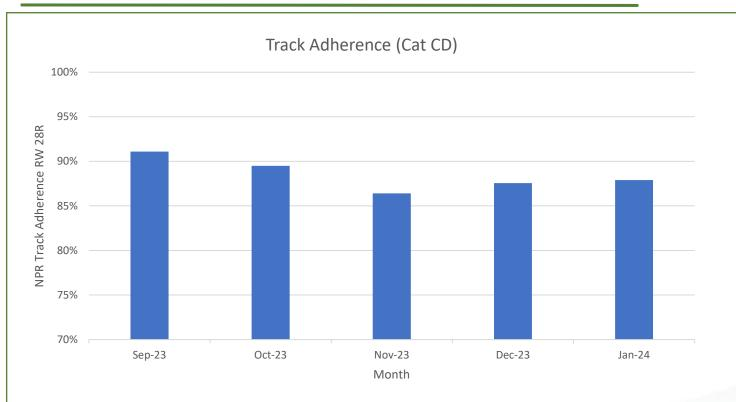
# **Noise Complaints - Complainant Hotspot Areas**



- Map depicts complainant locations and principal flight indications
- Blue boxes indicate locations of complaints lodged



## **Track Compliance - North Runway (RW28R)**



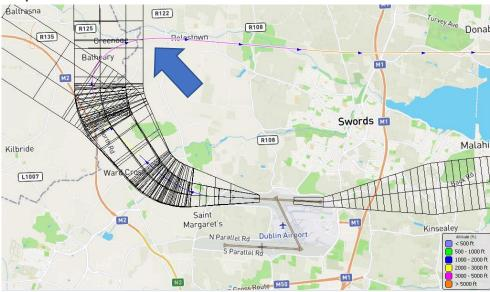
Track compliance data – Jet (or larger) CAT C/D aircraft departures on North Runway (28R) only

- daa is currently undertaking a thorough review of its track keeping methodologies and processes for both arrivals and departures.
- Once complete, further information will be made available on track compliance across all runways.
- In parallel, we will continue to work with airlines to optimise their individual performance.

This aircraft (blue line) left the North Runway NPR at approximately 1000ft and returned to the corridor below 2000ft.



# Examples of North Runway (28R) Noise Preferential Route (NPR) non-compliance



The above aircraft (pink line) left the North Runway (28R) NPR at approximately 3500ft, below the minimum height of 4000ft.

