

## **Noise & Flight Track Monitoring Report**

Energy, Environment & Utilities Department April 2023

• From 23<sup>rd</sup> Feb 2023, this report refers to all complaints concerning their operations at Dublin Airport.

## Executive Summary April 2023

### Number of movements in April recorded in the NFTMS\* system

- There were 20,147 movements in April associated with Dublin airport. Of those;
  - 10,067 were arriving aircraft
  - 10,068 were departing aircraft
  - 12 were Touch and Go (Training) flights

#### Aircraft Compliance with approved flight routings:

Just over 96% of Category C/D aircraft flew on track during the month.

### **Noise Complaints:**

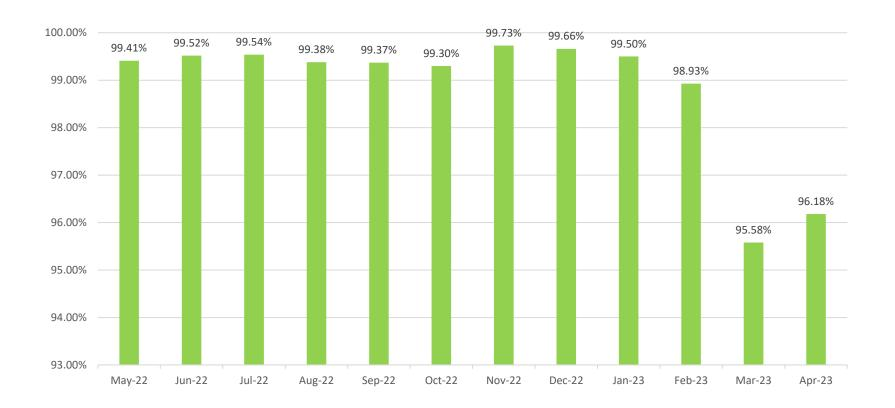
- In April, there were 3,988 noise complaints received from 323 individuals by Dublin Airport.
- One individual complainant lodged 2,439 complaints. (61% of Dublin Airports total)

#### **Number of Track Violations:**

There were 344 track violations during the month of April.

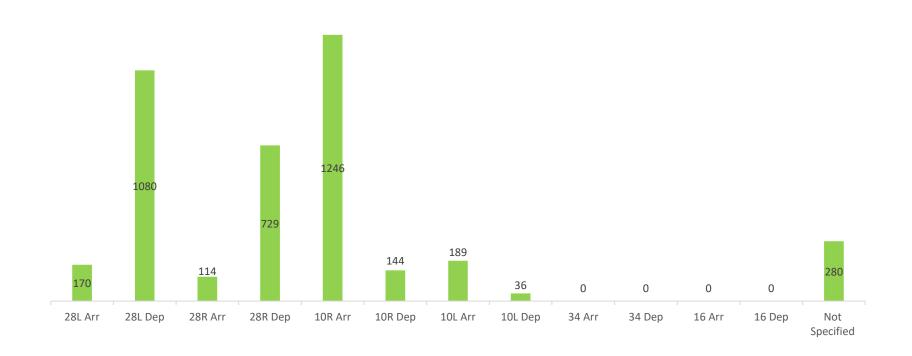


### **Category C/D Aircraft On Track Performance (Rolling 12 Months)**



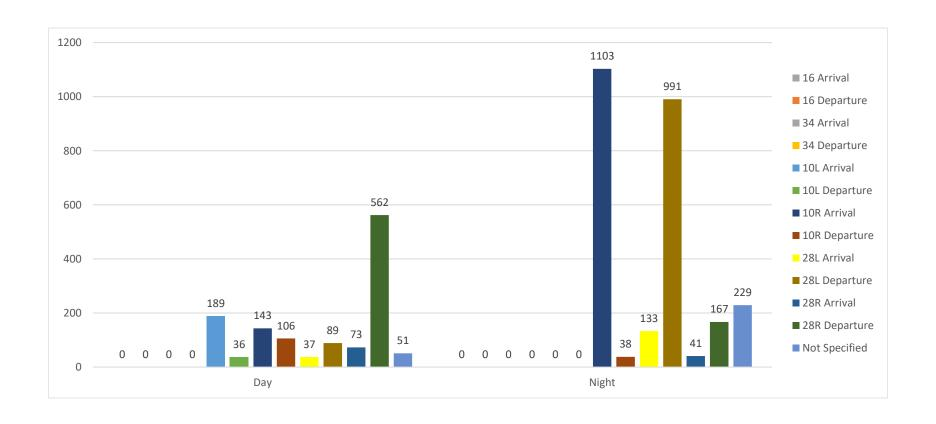


## Noise Complaint Analysis By Runway April 2023





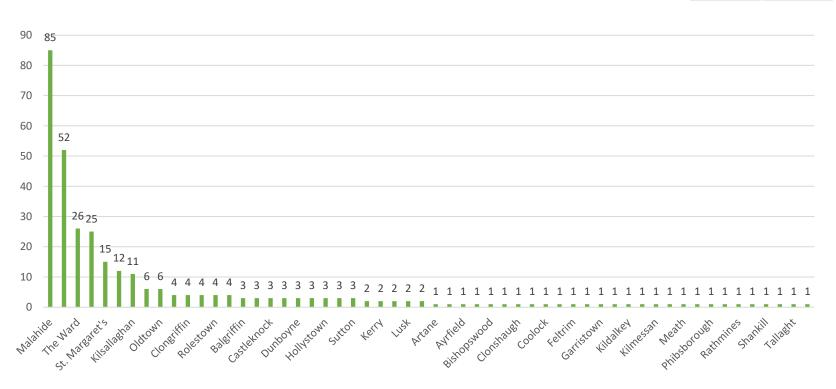
### Day / Night Noise Complaints By Runway April 2023





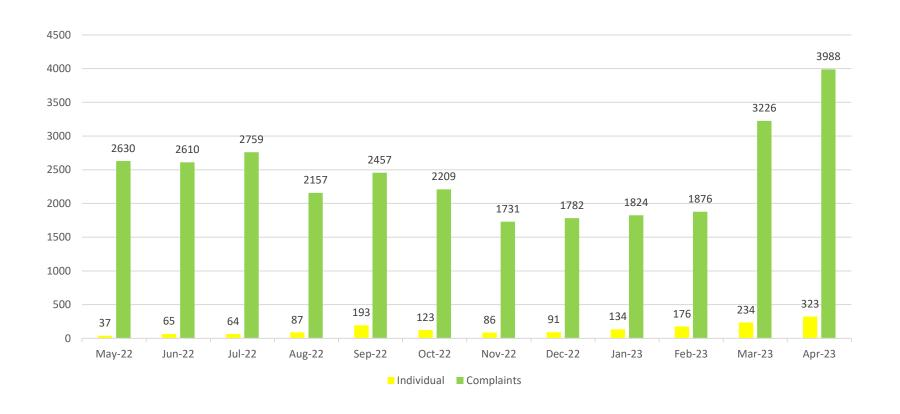
# Complainant Analysis By Area with largest number of complainants - Apr 2023

Total Individuals							
Apr	323						



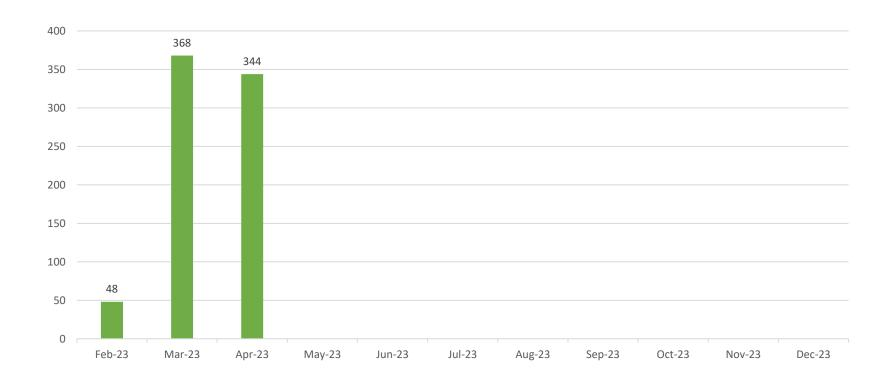


### **Noise Complaint Analysis Rolling 12 Months**



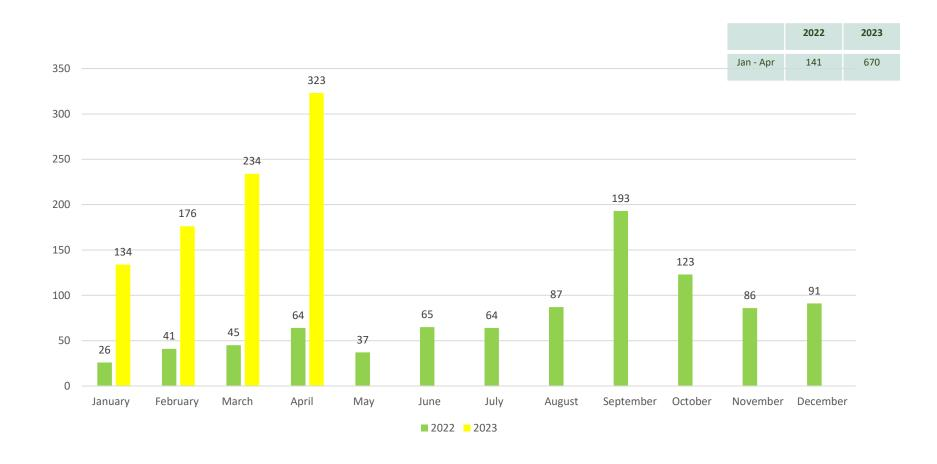


### **Track Violations Analysis Rolling 12 Months from February 2023**





### **Individual Complainant Analysis 2022 V 2023**





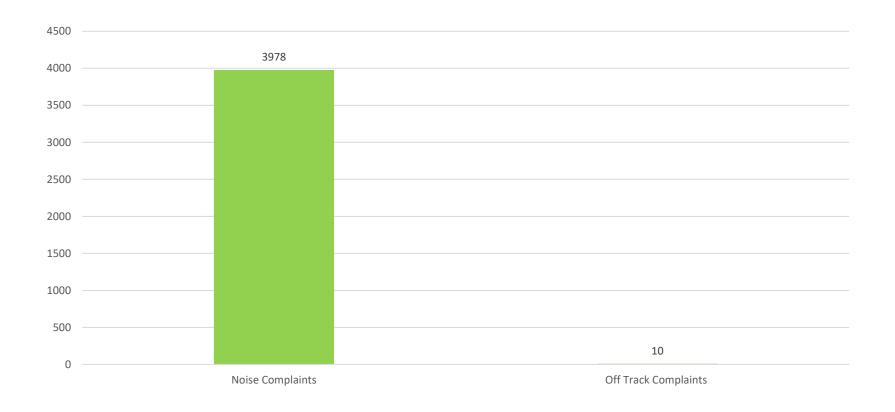
## Noise Complaints Analysis 2022 V 2023

											2022	2023
										Jan - Apr	7,843	10,914
4500 ——												
4000			398	8								
3500		3226										
3000 —				2630	2610	2759						
2500			2270				2157	2475	2209			
2000 1813	1824 1777 1876	1983								1731	1782	
1500 —												
1000 —												
500 —												
0			1					1		1		
Jan	uary February	March	April	May	June	July	August	September	October	November	Decembe	er

**2023** 



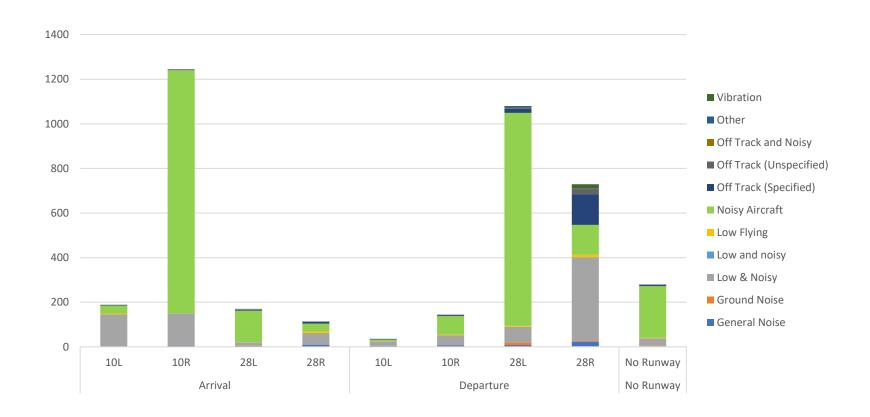
### **Noise Complaints Versus Off Track Complaints April 2023**





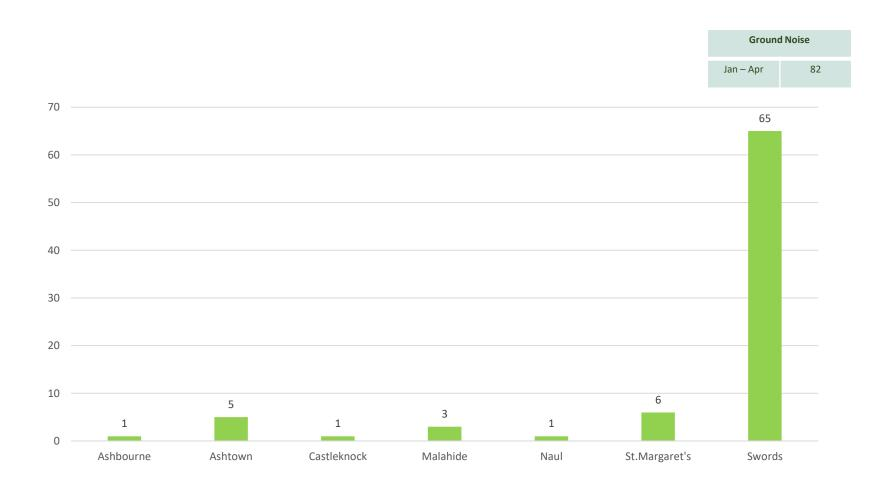
### Noise Event Type Analysis By Runway April 2023

Showing the amount of each Noise Type per Runway, drawn from monthly total of complaints.





### **Ground Noise Versus Suburbs Analysis 2023**





### **Ground Noise Monthly Analysis 2023**

