

Noise & Flight Track Monitoring Report

Energy, Environment & Utilities Department June 2023

• From 23rd Feb 2023, this report refers to all complaints concerning their operations at Dublin Airport.

Executive Summary June 2023

Number of movements in June recorded in the NFTMS* system

- There were 21,768 movements in June associated with Dublin airport. Of those;
 - 10,887 were arriving aircraft
 - 10,879 were departing aircraft
 - 2 were Touch and Go (Training) flights

Aircraft Compliance with approved flight routings:

Just over 95% of Category C/D aircraft flew on track during the month.

Noise Complaints:

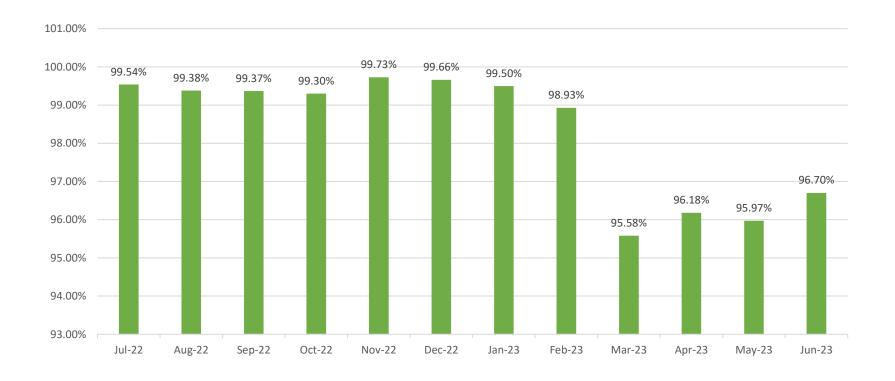
- In June, there were 995 noise complaints received from 259 individuals by Dublin Airport.
- One individual complainant lodged 81 complaints. (8% of Dublin Airports total)

Number of Track Violations:

There were 322 track violations during the month of June.

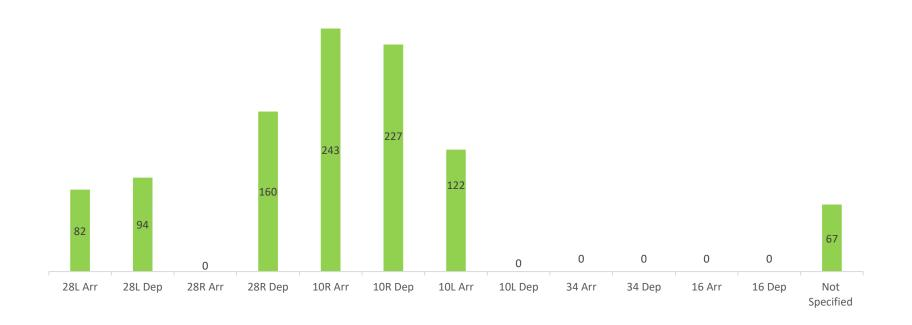


Category C/D Aircraft On Track Performance (Rolling 12 Months)



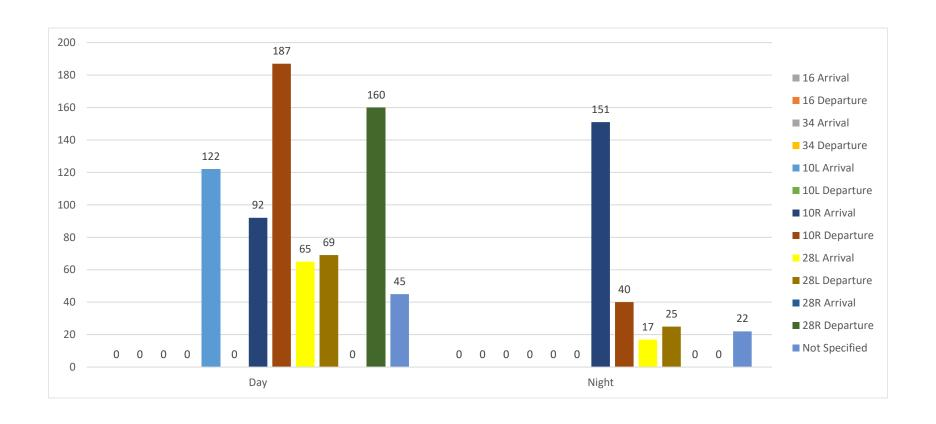


Noise Complaint Analysis By Runway June 2023





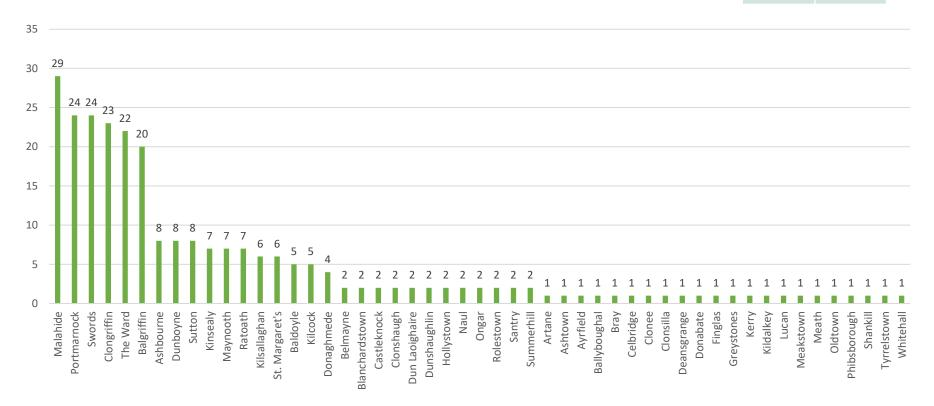
Day / Night Noise Complaints By Runway June 2023





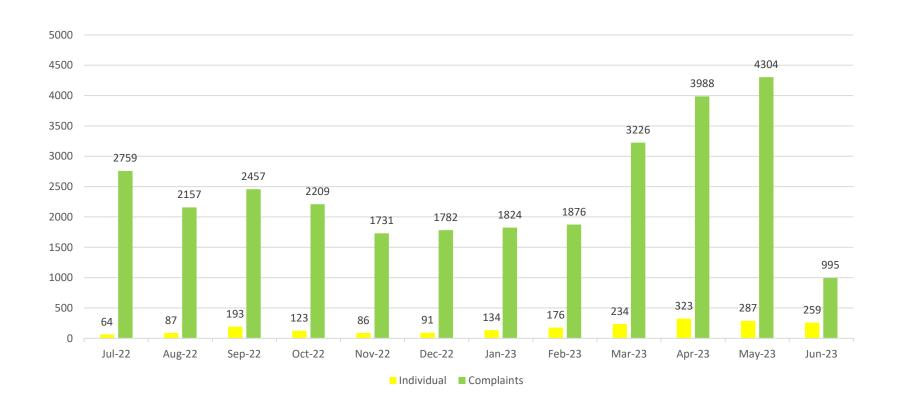
Complainant Analysis By Area with largest number of complainants - June 2023

Total Individuals		
June	259	



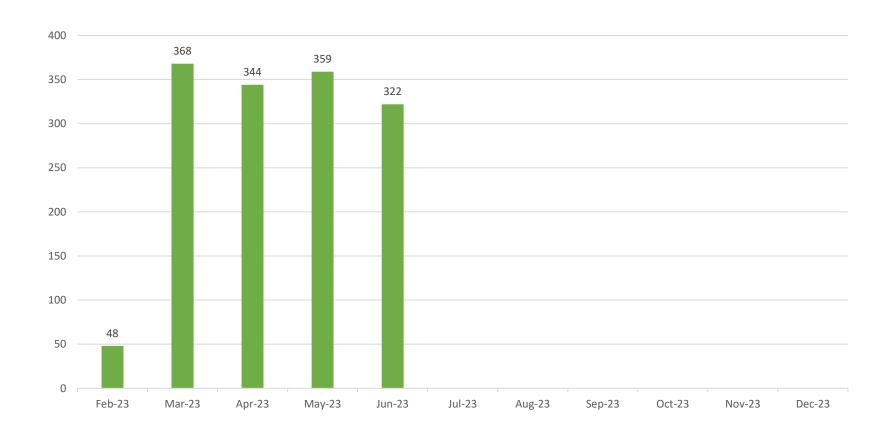


Noise Complaint Analysis Rolling 12 Months



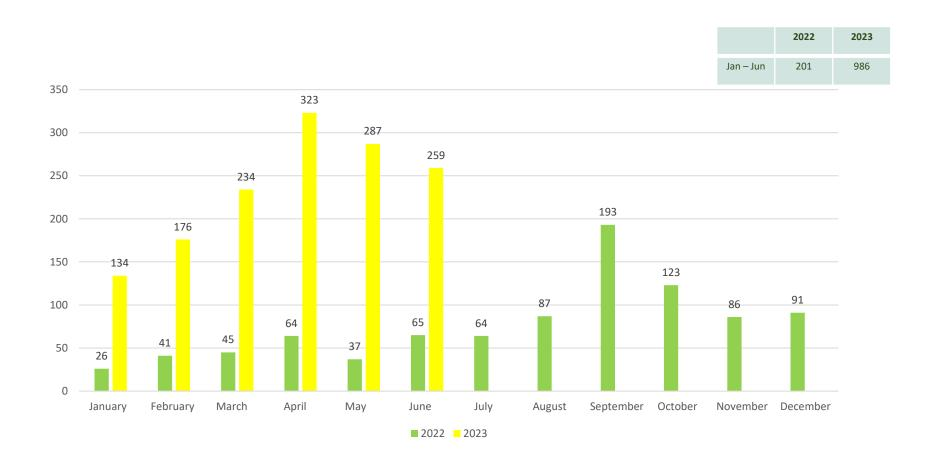


Track Violations Analysis Rolling 12 Months from February 2023





Individual Complainant Analysis 2022 V 2023



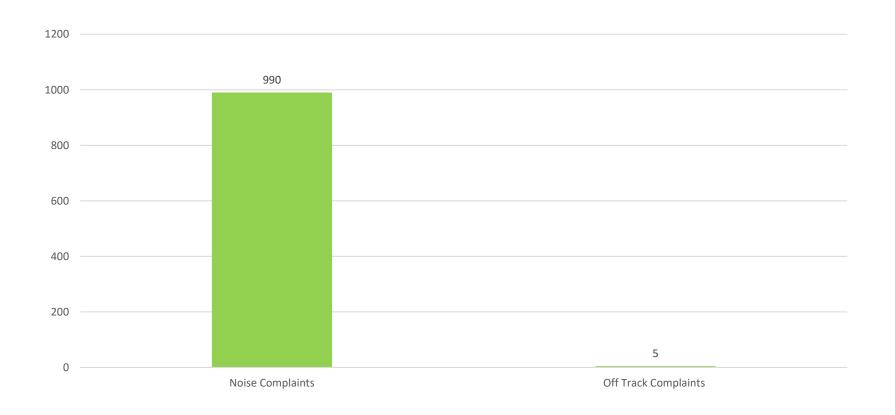


Noise Complaints Analysis 2022 V 2023

			2022	2023	
		Jan – Jun	13,083	16,213	
5000					
4500	4304				
4000	3988			_	
3500	3226				
3000	2630 2610 2759			_	
2500	2270 2157 2209				
2000	1813 1824 1777 1876 1983	1731	1782		
1500					
1000	995				
500					
0				_	
	January February March April May June July August September October	November	Decembe	r	
■ 2022 ■ 2023					



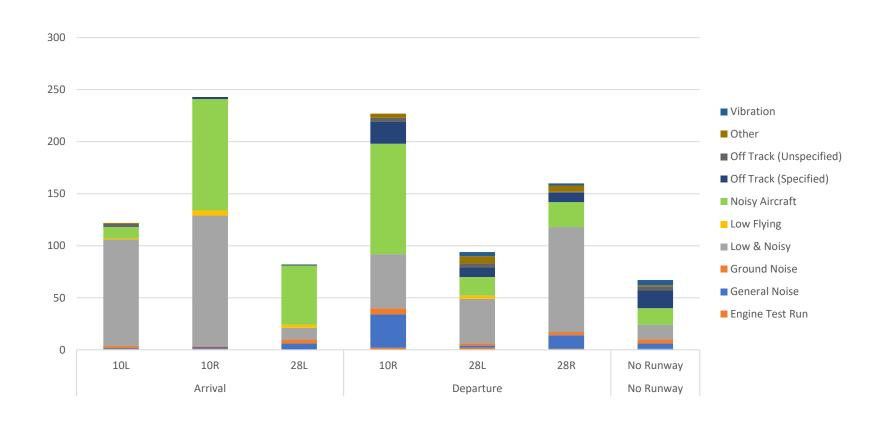
Noise Complaints Versus Off Track Complaints June 2023





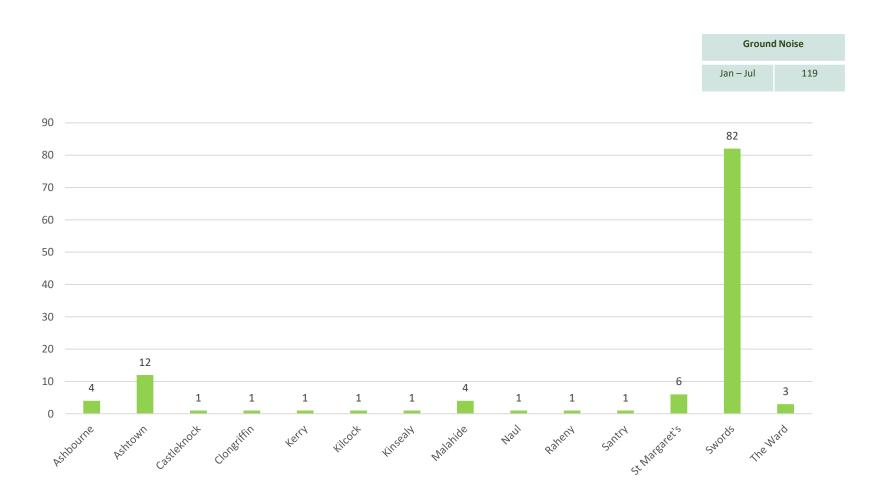
Noise Event Type Analysis By Runway June 2023

Showing the amount of each Noise Type per Runway, drawn from monthly total of complaints.





Ground Noise Versus Suburbs Analysis 2023





Ground Noise Monthly Analysis 2023

Ground Noise			
Jan – Jun	119		

